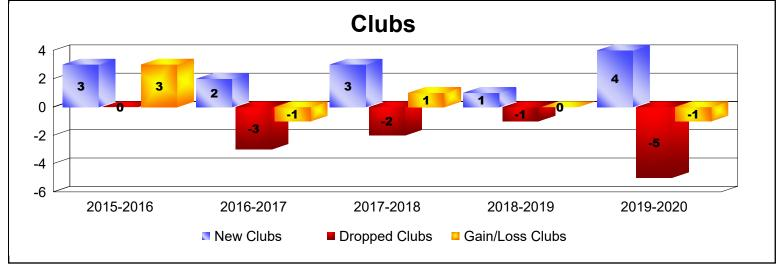
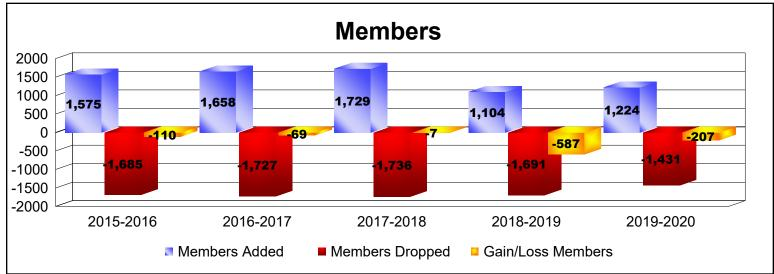
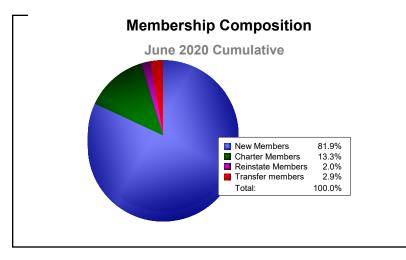
District 355 A

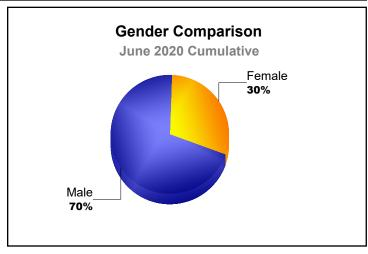
As of June 2020 Cumulative

Year	New Clubs	Dropped Clubs	Gain/ Loss Clubs	New Members	Charter Members	Reinstate Members	Transfer Members	Total Member Added	Total Members Dropped	Gain/ Loss Members
2015-2016	3	0	3	1373	135	46	21	1575	-1685	-110
2016-2017	2	-3	-1	1488	99	37	34	1658	-1727	-69
2017-2018	3	-2	1	1469	158	27	75	1729	-1736	-7
2018-2019	1	-1	0	964	44	65	31	1104	-1691	-587
2019-2020	4	-5	-1	1002	163	24	35	1224	-1431	-207
Average	3	-2	0	1259	120	40	39	1458	-1654	-196









MBR0065 Page 1 of 1 7/7/2020 3:43:18AM